LITEON

LITE-ON TECHNOLOGY CORPORATION

Property of Lite-On Only

FEATURES

- *0.3 inch (7.62-mm) DIGIT HEIGHT.
- *CONTINUOUS UNIFORM SEGMENTS.
- *LOW POWER REQUIREMENT.
- *EXCELLENT CHARACTERS APPEARANCE.
- *HIGH BRIGHTNESS & HIGH CONTRAST.
- *WIDE VIEWING ANGLE.
- *SOLID STATE RELIABILITY.
- *CATEGORIZED FOR LUMINOUS INTENSITY.

DESCRIPTION

The LTS-312AG is a 0.3-inch (7.62-mm) digit height single digit seven-segment display. This device utilizes green LED chips, which are made from GaP on a transparent GaP substrate, and has a gray face and white segments.

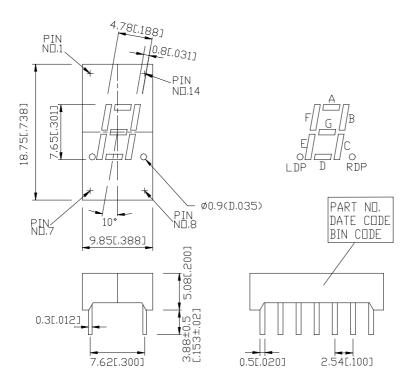
DEVICE

PART NO.	DESCRIPTION			
GREEN	COMMON ANODE			
LTS-312AG				

PART NO.: LTS-312AG PAGE: 1 of 5

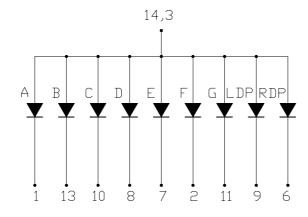
Property of Lite-On Only

PACKAGE DIMENSIONS



NOTES: All dimensions are in millimeters. Tolerance is \pm 0.25 mm (0.01") unless otherwise noted.

INTERNAL CIRCUIT DIAGRAM



PART NO.: LTS-312AG PAGE: 2 of 5



LITEON LITE-ON TECHNOLOGY CORPORATION

Property of Lite-On Only

PIN CONNECTION

No.	CONNECTION
1	CATHODE A
2	CATHODE F
3	COMMON ANODE
4	NO PIN
5	NO PIN
6	CATHODE LDP.
7	CATHODE E
8	CATHODE D
9	CATHODE RDP.
10	CATHODE C
11	CATHODE G
12	NO PIN
13	CATHODE B
14	COMMON ANODE

3 of 5 PAGE: PART NO.: LTS-312AG



LITE-ON TECHNOLOGY CORPORATION

Property of Lite-On Only

ABSOLUTE MAXIMUM RATING AT Ta=25°C

PARAMETER	MAXIMUM RATING	UNIT			
Power Dissipation Per Segment	75	mW			
Peak Forward Current Per Segment (1/10 Duty Cycle, 0.1ms Pulse Width)	100	mA			
Continuous Forward Current Per Segment	25	mA			
Derating Linear From 25 ^o C Per Segment	0.33	mA/ ⁰ C			
Reverse Voltage Per Segment	5	V			
Operating Temperature Range	-35° C to $+85^{\circ}$ C				
Storage Temperature Range	-35° C to $+85^{\circ}$ C				
Solder Temperature: max 260°C for max 3sec at 1.6mm[1/16inch] below seating plane.					

ELECTRICAL / OPTICAL CHARACTERISTICS AT Ta=25°C

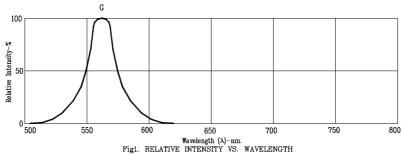
PARAMETER	SYMBOL	MIN.	TYP.	MAX.	UNIT	TEST CONDITION
Average Luminous Intensity	Iv	800	2000		μcd	I=10mA
Peak Emission Wavelength	λр		565		nm	I _F =20mA
Spectral Line Half-Width	Δλ		30		nm	I _F =20mA
Dominant Wavelength	λd		569		nm	I _F =20mA
Forward Voltage Per Segment	V_{F}		2.1	2.6	V	I _F =20mA
Reverse Current Per Segment	IR			100	μΑ	V _R =5V
Luminous Intensity Matching Ratio	Iv-m			2:1		I _F =10mA

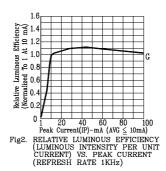
Note: Luminous intensity is measured with a light sensor and filter combination that approximates the CIE (Commision Internationale De L'Eclairage) eye-response curve.

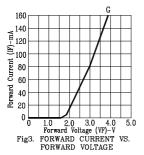
PART NO.: LTS-312AG PAGE: 4 of 5

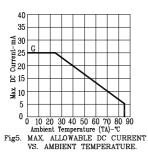
TYPICAL ELECTRICAL / OPTICAL CHARACTERISTIC CURVES

(25°C Ambient Temperature Unless Otherwise Noted)



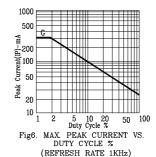






lative Luminous Intensity ormalized To 1 At 10 mA)

0 5 10 15 20 25 30
Forward Current (IF)-mA
Fig4. RELATIVE LUMINOUS INTENSITY
VS. FORWARD CURRENT



NOTE: G=GREEN

PART NO.: LTS-312AG PAGE: 5 of 5